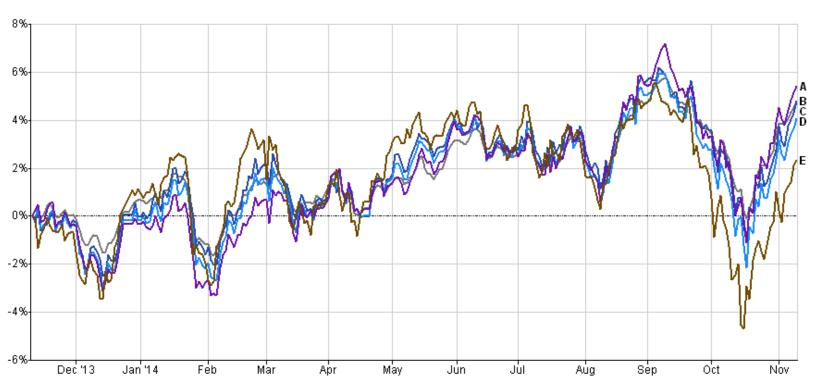
ATRs 3, 4 & 5 over 1 year for target retirement age of 15 years +



Gross Return Bid-Bid line chart (from 11 Nov 2013 to 11 Nov 2014) from UK Pension universe. Rebased in Pounds Sterling



17 November 2014



- A DAN GPP Aegon GPP ATR 5 > 15 yrs GTR in GB [5.40%]
- B DAN GPP DAN GPP Aegon ATR 3 > 15 yrs (exc Property) GTR in GB [4.78%]
- C PN Mixed Investment 40%-85% Shares GTR in GB [4.77%]
- D DAN GPP DAN GPP Aegon ATR 4 > 15 yrs (exc Property) GTR in GB [4.08%]
- E FTSE All Share TR in GB [2.33%]

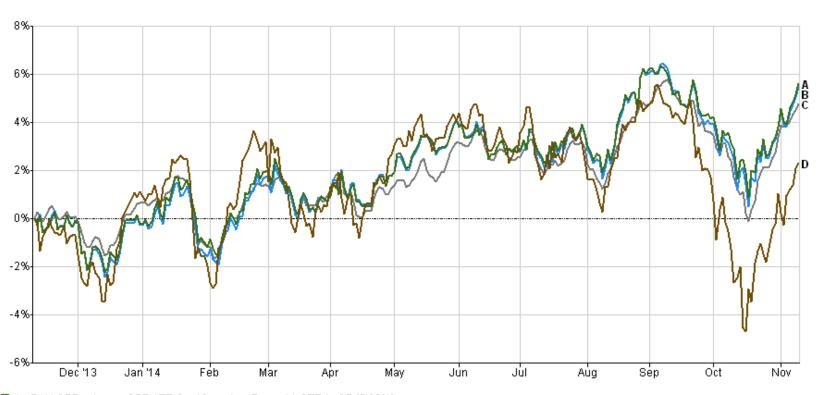
ATRs 3 & 4 (over 1 year) for target retirement age of 10 years +



Gross Return Bid-Bid line chart (from 11 Nov 2013 to 11 Nov 2014) from UK Pension universe. Rebased in Pounds Sterling



17 November 2014



- A DAN GPP Aegon GPP ATR 3 > 10 yrs (exc Property) GTR in GB [5.60%]
- B DAN GPP DAN GPP Aegon ATR 4 > 10 yrs (exc Property) GTR in GB [5.46%]
- C PN Mixed Investment 40%-85% Shares GTR in GB [4.77%]
- D FTSE All Share TR in GB [2.33%]

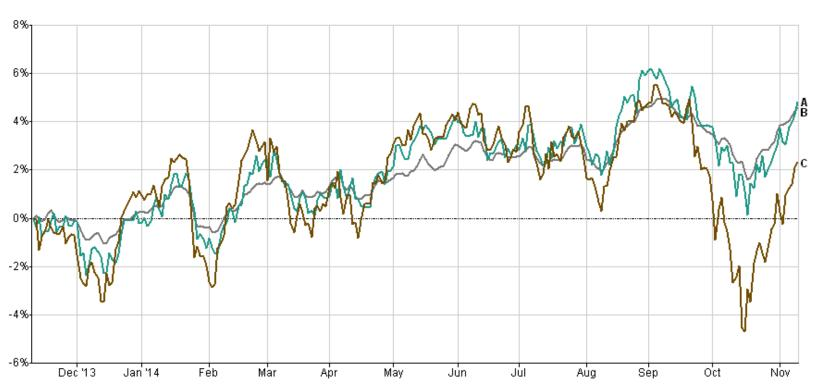
ATR 2 (over 1 year) for target retirement age of 15 years +



Gross Return Bid-Bid line chart (from 11 Nov 2013 to 11 Nov 2014) from UK Pension universe. Rebased in Pounds Sterling



17 November 2014



- A DAN GPP Aegon GPP ATR 2 > 15 yrs (exc Property) GTR in GB [4.83%]
- B PN Mixed Investment 20%-60% Shares GTR in GB [4.59%]
- C FTSE All Share TR in GB [2.33%]

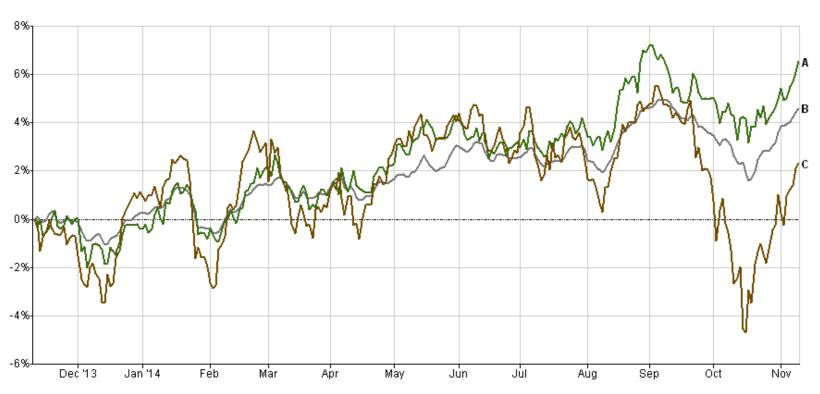
ATR 2 (over 1 year) for target retirement age of 10 years +



Gross Return Bid-Bid line chart (from 11 Nov 2013 to 11 Nov 2014) from UK Pension universe. Rebased in Pounds Sterling



17 November 2014



- A DAN GPP Aegon GPP ATR 2 > 10 yrs (exc Property) GTR in GB [6.56%]
- B PN Mixed Investment 20%-60% Shares GTR in GB [4.59%]
- C FTSE All Share TR in GB [2.33%]

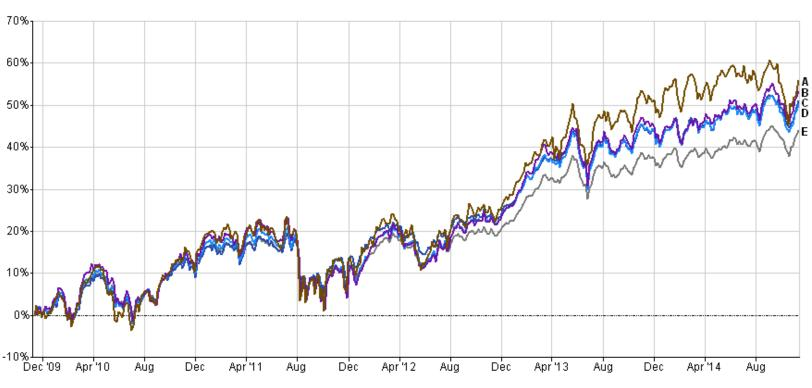
ATRs 3, 4 & 5 (over 5 years) for target retirement age of 15 years +



Gross Return Bid-Bid line chart (from 11 Nov 2009 to 11 Nov 2014) from UK Pension universe. Rebased in Pounds Sterling



17 November 2014



- A FTSE All Share TR in GB [55.96%]
- B DAN GPP Aegon GPP ATR 5 > 15 yrs GTR in GB [53.33%]
- C DAN GPP DAN GPP Aegon ATR 3 > 15 yrs (exc Property) GTR in GB [50.96%]
- D DAN GPP DAN GPP Aegon ATR 4 > 15 yrs (exc Property) GTR in GB [50.10%]
- E PN Mixed Investment 40%-85% Shares GTR in GB [43.90%]

ATRs 3 & 4 (over 5 years) for target retirement age of 10 years +



Gross Return Bid-Bid line chart (from 11 Nov 2009 to 11 Nov 2014) from UK Pension universe. Rebased in Pounds Sterling



17 November 2014



- A FTSE All Share TR in GB [55.96%]
- B DAN GPP DAN GPP Aegon ATR 4 > 10 yrs (exc Property) GTR in GB [49.06%]
- C DAN GPP Aegon GPP ATR 3 > 10 yrs (exc Property) GTR in GB [48.71%]
- D PN Mixed Investment 40%-85% Shares GTR in GB [43.90%]

ATR 2 (over 5 years) for target retirement age of 15 years +



Gross Return Bid-Bid line chart (from 11 Nov 2009 to 11 Nov 2014) from UK Pension universe. Rebased in Pounds Sterling



17 November 2014



- A FTSE All Share TR in GB [55.96%]
- B DAN GPP Aegon GPP ATR 2 > 15 yrs (exc Property) GTR in GB [47.49%]
- C PN Mixed Investment 20%-60% Shares GTR in GB [38,70%]

ATR 2 (over 5 years) for target retirement age of 10 years +



Gross Return Bid-Bid line chart (from 11 Nov 2009 to 11 Nov 2014) from UK Pension universe. Rebased in Pounds Sterling



17 November 2014



11/11/2009 - 11/11/2014 Data from FE 2014

■ C - PN Mixed Investment 20%-60% Shares GTR in GB [38.70%]